Compound TTV 190-280 HP







Efficient Power and Performance

The Deutz 6.1 L engine is ideal for demanding applications where productivity, fuel efficiency, and power are essential. A Deutz common rail direct injection system offers precise fuel delivery for optimized combustion and increased fuel economy. The low-displacement engine offers a long torque curve to provide maximum power and torque availability throughout the rpm range. The 6190, 6230, and 7250 utilize a single turbocharger. The 8280 uses twin turbochargers and steel components to reach 280 hp. Extended oil change intervals reduce maintenance costs and requirements to keep you in the field all season.

Durability

Modern agriculture equipment operators require uptime, reliability, and durability to operate 365 days a year. Despite their fuel-efficient operation, Deutz-Fahr Compound TTV tractors are among the heaviest machines on the market. Capable of lifting up to 14,000 lb on the front hitch and 24,250 lb on the rear hitch, these tractors match a heavy-duty machine to a proven and efficient Deutz-Fahr powertrain.





Brakes and Suspension

Every Deutz-Fahr compound TTV tractor features a suspended axle and cab for maximum operator comfort. Utilizing the heavy-duty suspended front axle allows the tractor to go 31 mph comfortably between fields. The 8280 is also standard with front disc brakes for true four-wheel braking, helping handle larger implements and providing increased operator control.

Hydraulics

All Deutz-Fahr tractors have independent steering systems with their own oil pumps, which means the tractor's flow ratings are what is available at the rear SCV. The 6190 and 6230 have 42 gpm available to the implements. The larger 7250 and 8280 offer 55 gpm of flow to the machine. All compound TTVs utilized a separate clean oil system for the transmission to avoid contamination.







Quiet Comfort, Complete Control

The premium Deutz-Fahr MaxiVision cab is built in-house at our German production facility. The cab is separated from the sealed engine compartment to prevent engine noise and heat from reaching the operator. The well-sealed cab offers a quiet environment below 700 db and an effective HVAC system to maximize operator comfort. Up to 18 LED lights offer exceptional 24-hour visibility.

The cab's comfort is further enhanced by a premium air-suspended operator seat that provides heated and cooled functions. The MaxCom joystick and 12" monitor give the operator complete control of the tractor from the integrated armrest. Deutz-Fahr tractors offer color-coded controls to simplify operation.

Smooth Transmission

The 7250 and 8280 are both equipped with a compound TTV transmission, designed to provide a smoother and more efficient power delivery over a wide range of speeds. It also provides easy operation, with few buttons and levers to control the speed and direction, simplifying things for the driver.







6190 TTV

190 Horsepower

Fuel Efficient 6.1L Deutz Engine

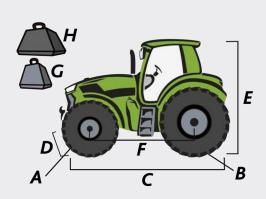
Smooth and Efficient Compound TTV (Continuously Variable Transmission)

6230 TTV

230 Horsepower

Fuel Efficient 6.1L Deutz Engine

Smooth and Efficient Compound TTV (Continuously Variable Transmission)



ENGINE		TRANSMISSION	
6190 TTV	6230 TTV	6190 TTV	6230 TTV
Deutz 190 HP (Gross) 6 cyl. / 6.1 L	Deutz 230 HP (Gross) 6 cyl. / 6.1 L	Sense clutch with 5 adjustment levels and 3 driver modes Manual/Auto/PTO	Sense clutch with 5 adjustment levels and 3 driver modes Manual/Auto/PTO
HYDRAULICS		LIFT CAPACITY	
6190 TTV	6230 TTV	6190 TTV	6230 TTV
42 GPM pump output (std)	42 GPM pump output (std)	Front lift capacity: 12,015 lb	Front lift capacity: 12,015 lb
4 rear auxiliary hydraulic	4 rear auxiliary hydraulic	Rear lift capacity: 20,282 lb	Rear lift capacity: 20,282 lb
distributors	distributors	Max. permissible total weight: 31,967 lb	Max. permissible total weight: 31,967 lb

		6190 TTV	6230 TTV				
SP	SPECIFICATIONS						
Α	Standard Front Tires	540/65R30	600/65R28				
В	Standard Rear Tires	650/65R42	710/70R38				
С	Length (in)	185	189				
D	Width (in)	100-118	100-118				
Ε	Height (in)	130	130				
F	Wheelbase (in)	109	112				
G	Base Weight (lb)	19,150 - 21,770	19,500 - 22,100				
Н	Max. Weight (lb)	31,967	31,967				



Learn more at deutz-fahramerica.com



7250 TTV

250 Horsepower

Fuel Efficient 6.1L Deutz Engine

Smooth and Efficient Compound TTV (Continuously Variable Transmission)

24,470 lb Rear Lift Capacity

7250 TTV	
ENGINE	

Deutz 250 HP (Gross) 6 cyl. / 6.1 L

HYDRAULICS

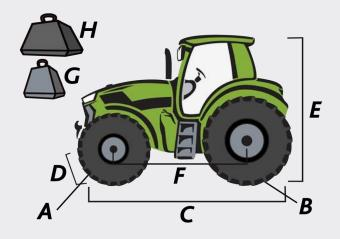
55 GPM pump output (std) 4 rear auxiliary hydraulic distributors

TRANSMISSION

Sense clutch with 5 adjustment levels and 3 driver modes Manual/Auto/PTO

LIFT CAPACITY

Front lift capacity: 12,015 lb Rear lift capacity: 24,470 lb Max. permissible total weight: 35,275 lb



7250 TTV SPECIFICATIONS Standard Front Tires 600/70R30 В **Standard Rear Tires** 710/70R42 201 C Length (in) Width (in) D 100-118 Height (in) Ε 130 Wheelbase (in) 115 Base Weight (lb) G 20,945 - 22,490 Н Max. Weight (lb) 35,275



Learn more at deutz-fahramerica.com



8280 TTV

280 Horsepower

Fuel Efficient Twin Turbo 6.1L Deutz Engine

Smooth and Efficient Compound TTV (Continuously Variable Transmission)

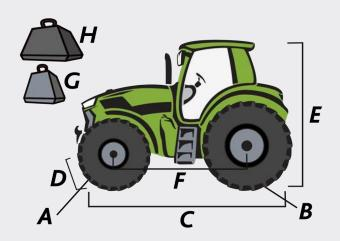
24,470 lb Rear Lift Capacity

8280 TTV

0200111	
ENGINE	TRANSMISSION
Deutz	Sense clutch with 5
287 HP (Gross)	adjustment levels and
6 cyl. / 6.1 L	3 driving modes
	Manual/Auto/PTO

HYDRAULICS

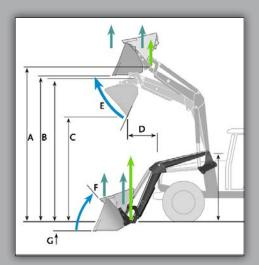
55 GPM pump output (std) 5 rear auxiliary hydraulic distributors **LIFT CAPACITY**Front lift capacity: 12,015 lb
Rear lift capacity: 24,470 lb
Max. permissible total
weight: 35,275 lb



82	280 TTV	
SP	ECIFICATIONS	
Α	Standard Front Tires	600/70R30
В	Standard Rear Tires	800/70R38
C	Length (in)	201
D	Width (in)	100-118
Ε	Height (in)	130
F	Wheelbase (in)	115
G	Base Weight (lb)	20,945 - 22,490
Н	Max. Weight (lb)	35,275

Technical Data		6190 TTV	6230 TTV	7250 TTV	8280 TTV	
ENGINE						
Model		Deut	z 6.1L	Deutz 6.1L		
Emissions		Sta	ge V	Sta	ge V	
Cylinder/Displacement	n°/l	6/6.1 liters		6/6.1 liters		
Turbocharger		Single	Single	Single	Twin	
Engine Exhaust Brake			-		•	
DEUTZ Common Rail (DCR)	bar	1,600	1,600	1,600	2,000	
Max. power (ECER120)	hp	192	230	247	287	
Rated power (ECER120)	hp	191	225	237	268	
Engine speed at maximum power	rpm	1,9	900	1,9	900	
Max. engine speed (rated)	rpm	2,	100	2,	100	
Maximum torque	ft lbs	605	715	790	904	
Engine speed at maximum torque	rpm	1,5	500	1,5	500	
Torque rise	%	2	28	2	18	
Fuel tank capacity	litres/gallons	420)/111	505	/133	
AdBlue tank capacity	litres/gallons	29/	7.7	32/8.45	35/9.24	
TRANSMISSION						
Model		T7340	T7540	T7780	T7780	
Technology			TTV Co	mpound		
Sense clutch with 5 adjustment levels				•		
Driving strategies (Manual/PTO/Auto)				•		
Speed	kph/mph	50/31				
HYDRAULIC and HITCH	крилири			701		
Manufacturer			Bo	sch		
Pump output (opt.)	l/gpm	160	0/42		3/55	
Separate hydraulic reservoir "Clean Oil" system	"gpiii	100			idard	
Removeable oil quantity	litres/gallons	60	/16		23.7	
Separate steering pump (double)	litres/gallons	58/15	58/15		/15	
Aux. spool valves (rear)	No.	30.10	4 Electronic		5 Electronic	
Aux. spool valves (front)	No.			ctronic	0 21000.01110	
Power Beyond couplers				•		
External operation on fenders				•		
Lifting capacity rear	kg/lb	9.200/	20,280	11,100/24,471	11,100/24,471	
Lifting capacity front	kg/lb	3,200/			11,100/24,471	
External operation front hitch	Kg/ID	5,450/12,015				
Automatic upper link front				•		
Automatic upper link rear						
PTO				•		
540ECO/1,000/1,000ECO				•		
Auto PTO				•		
Front PTO speed			1000		1000/1000 Eco	
AXLES AND BRAKES			1000		1000/1000 200	
Front axle manufacturer Dana						
Front axle model		M50 M60 L			M60 HD	
Suspended adaptive front axle						
Front axle with dry disc brakes		•				
		-			•	
Agrosky auto steer with EasySteer		0				
Four-wheel braking system with automatic 4WD engagement			-		0	
Hydraulic trailer brakes				•		
Pneumatic trailer brakes			-		•	

Technical Data		6190 TTV	6230 TTV	7250 TTV	8280 TTV		
CAB							
Air suspension				•			
Adjustable and telescopic rear view mirrors with courtesy LED light				•			
Multifunction armrest with MaxCom joystick	n°/l			•			
iMonitor 3 12" touch screen display				•			
Agrosky auto steer with EasySteer variable ratio steering				•			
TIM ready (Tractor Implement Management)	bar			•			
ISOBus	hp			•			
Comfortip Professional (Headland Management)	hp			•			
Max-Dynamic Evo DDS XXL seat in synthetic leather with 23° rpm swivel, active climate, and dynamic damping system				•			
Passenger seat rpm		•					
High level DAB+ radio with hands free function ft lbs				•			
Deluxe LED lighting package	rpm			•			
DIMENSIONS AND WEIGHTS							
Front tire size		540/65R30	600/65R28	600/70R30	600/70R30		
Rear tire size		650/65R42	710/70R38	710/70R42	800/70R38		
Wheelbase (A)	in/mm	109/2,769	112/2,845	115/2,921	115/2,921		
Length (B)	in/mm	185/4699	189/4801	201/5,105	201/5,105		
Height	in/mm	130/3,302	130/3,302	130/3,302	130/3,302		
Width (Minimum)	in/mm	100/2,540	100/2,540	100/2,540	100/2,540		
Width (Maximum)	in/mm	118/2,997	118/2,997	118/2,997	118/2,997		
Ground clearance	in/mm	20/510	20/510	20/510	20/510		
Total unladen weight (minimum)	lb/kg	19,150/8,686	19,500/8,845	20,944/9,500	20,944/9,500		
Total unladen weight (maximum)	lb/kg	21,770/9,875	22,100/10,024	22,487/10,200	22,487/10,200		





Series (& Loader)			6190 TTV 6230 TTV 7250 TT FZ 46-33 FZ 46-33 FZ46-33			
DIMENSIONAL SPECIFICATIONS						
А	Maximum lift height at pivot point	in		179		
В	Maximum lift height under level bucket in		171			
С	C Clearance with bucket dumped in		137			
D	Reach at maximum lift height in		31			
E	E Maximum dump angle (full lift height) deg		58			
F	F Maximum rollback angle (ground level) deg		44			
G				8.3		

LIFT CAPACITY at 2828psi (195 bar)					
At pivot pin, max lift height	lbf		5,823		
At pivot pin, ground level		7,464			
At 31.5" forward of pivot point, max lift height	lbf		5,823		
At 31.5" forward of pivot point, ground level	lbf		7,464		

Bucket Rollback Force at 31.5" / 800mm forward of pivot point			
At ground level	lbf	10,251	
Weight (loader boom only)	lbs	1,905	